



# Touchpoint Plus

**Touchpoint Plus** brings a whole new control experience to your small system of gas detectors. **Touchpoint Plus** is an easily configurable, wall mounted control system that supports up to sixteen channels of gas detection. Its modular approach enables you to take control and configure what you need for a wide range of applications.



- Honeywell reliability from the most trusted experts in gas detection
- Built-in battery backup for constant uptime
- Robust, shockproof housing for a wide range of industrial environments

#### Flexible capabilities

- Compatible with the full range of Honeywell gas detectors
- Powered audiovisual alarms simplify field installation
- Configuration includes easy grouping and voting alarm logic without specialist knowledge
- Next-generation compatibilityOptional Modbus output for
- Optional Modbus output for integration with a higher level system

### Providing ease and efficiency

- Quick and easy installation, configuration, commissioning and maintenance
- Easy diagnostics, data and reporting
- Minimised training time
- Large colour touchscreen LCDMultilingual capabilities
- Green-yellow-red status at a glance



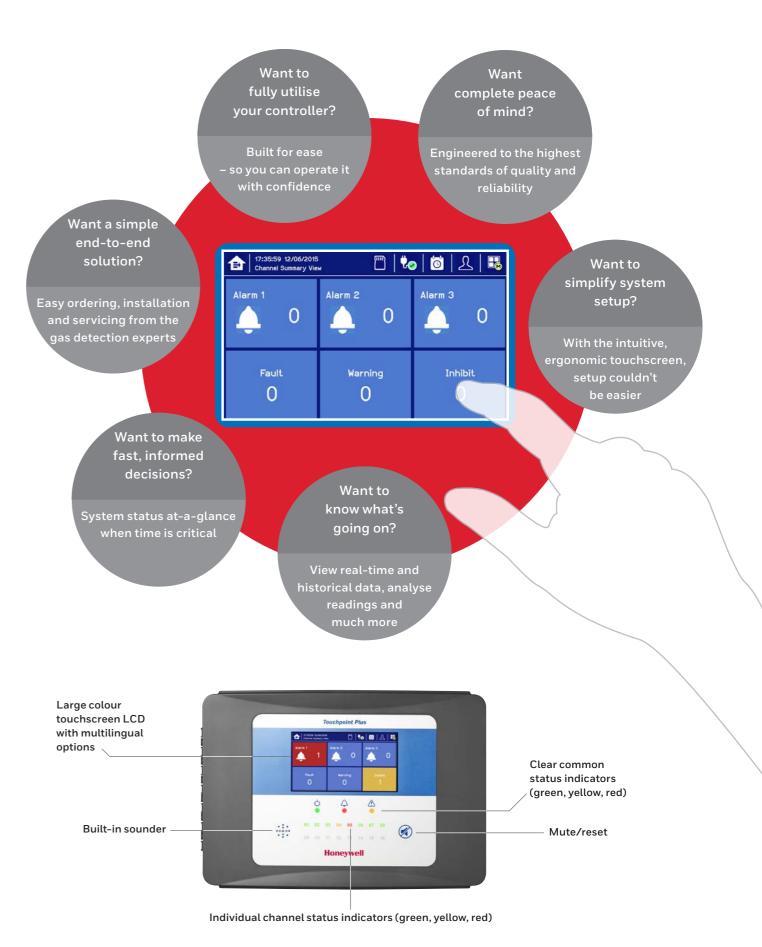
The signature feature of the Touchpoint line is a user-friendly touchscreen interface, and the **Touchpoint Plus** takes it to a new level. With this unique interface, it's easier than ever to see the status of your system at a glance - maximizing the time you have to make the right decisions. The intuitive, multilingual interface, simplifies operation and reduces training requirements. The full colour traffic light style status indication provides clarity from a distance too.

**Touchpoint Plus** includes a comprehensive set of outputs as standard including common alarms and dedicated drives for remote audiovisual indicators. Its modularity enables you to customise your system to meet your specific application requirements. Selecting the right detector for use with your controller can deliver significant savings in startup costs and on-going operations. Our global partner network and dedicated application specialists are able to help make the right choices for your industry.

With everything at your fingertips, you can take ownership of your system and operate it with confidence, ensuring the **safety of your people and productivity of your site.** 

# Unique User Experience

Taking the user experience to a whole new level

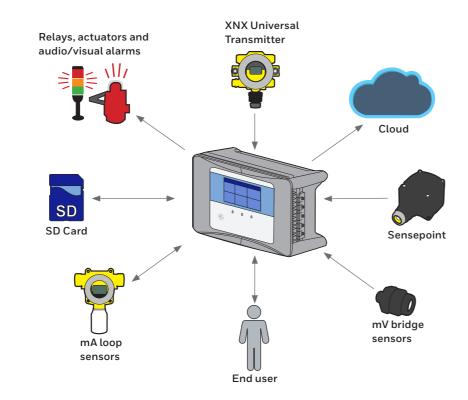


# One System Solution

### Honeywell Analytics' one system solution to meet your safety requirements

Touchpoint Plus provides a reliable safety solution for small scale gas detection systems across a wide range of applications and industries. If you need to integrate your gas detection with a higher level management system, the Modbus output option makes this straightforward.

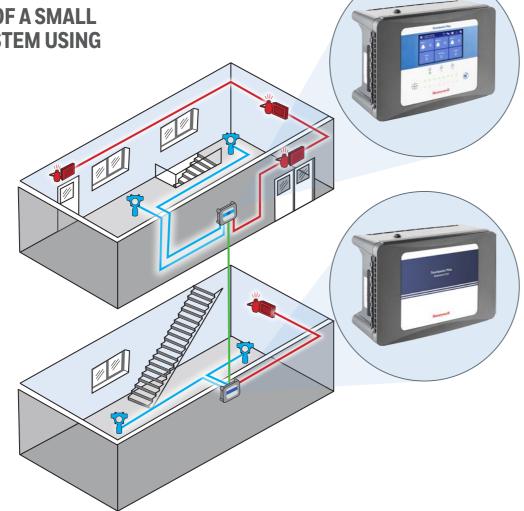
As the heart of your gas detection system, Touchpoint Plus is designed to work with Honeywell's industry leading gas detectors and drive actuators, audible and visual alarms to provide a complete end-to-end solution that you can configure as your own.



# TYPICAL EXAMPLE OF A SMALL **GAS DETECTION SYSTEM USING TOUCHPOINT PLUS** Touchpoint Plus Control

Detector

Audible & Visual Alarm



## **Designed for speed** and reliability

Made of high-impact polymer plastic,


Touchpoint Plus is versatile and durable.


It's dust-proof, water-proof and has been tested to withstand the toughest environments in which our customers operate - indoors and out. So you can count on the Touchpoint Plus to stand up to the challenges of industrial environments, from mechanical rooms to chemical plants.

Touchpoint Plus is supplied with pre-drilled and sealed cable entries and a unique tiered internal arrangement providing ease of access to save installers time and money.









- 1. Main module
- 2. Input module
- 3. Relay output module
- 4. mA output module
- 5. Power supply
- 6. Display module
- 7. Touchscreen
- 8. Backup battery
- 9. Modbus TCP/Web
- 10. Modbus RTU

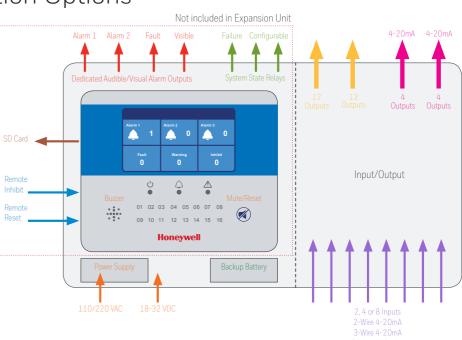
# System Configuration Options

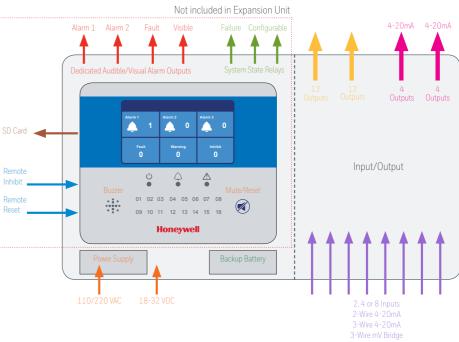
### Provided as standard

- Dedicated powered audiovisual alarm drives
- Common alarm outputs, one for fault and two configurable
- Datalogging to SD Card
- Remote reset and inhibit inputs

### **Options**

- Choice of AC mains or DC supply voltage
- Optional backup battery
- Choice of inputs: 2, 4 or 8 mA; 2, 4 or 8 mV; 2 mA and 2 mV; 4 mA and 4 mV
- Optional expansion unit for up to 16 inputs
- Choice of 12 or 24 relay outputs
- Choice of 4 or 8 mA outputs
- Optional RS485 Modbus RTU
- Optional TCP/IP Modbus/HTTP

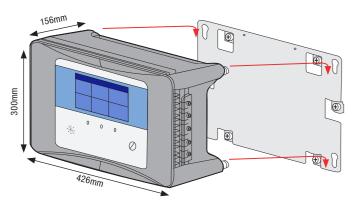




# Installation

# Quick and easy installation - designed to save you time and money

Touchpoint Plus can be directly wall mounted, or for an easier 1-man installation use the optional mounting plate. Open the hinged front cover to find plenty of space for wiring and a unique tiered terminal arrangement for easy access. Cable entries are pre-drilled and sealed ready to use reducing installation time and cost further.

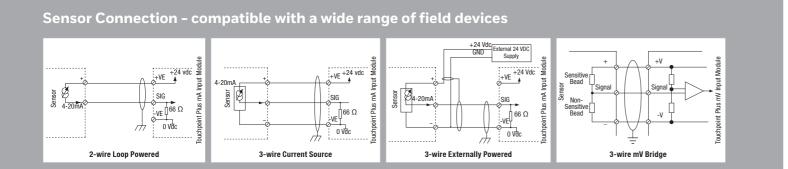


Touchnoint Dive is cupplied with 12 pro-drilled and cooled

Touchpoint Plus is supplied with 13 pre-drilled and sealed cable entries for for PG16/M20 glands.

**Direct Surface Mounting** 





AVAILABLE GAS DETECTORS						
Sensepoint						
Signalpoint	Simple devices, intrusive configuration, power up to 8 devices directly from Touchpoint Plus					
705						
Searchpoint Optima Plus						
Sensepoint XCD	Enhanced devices, non- intrusive local operation, adjustment in field, power up to 8 devices directly from Touchpoint Plus				72 TO 10 TO	
Series 3000 MkII/MKIII						
RAEGuard II PID						
IAQPoint2				II.		
XNX Universal Transmitter	High integrity devices, specialised configuration, adjustment in the field, monitor up to 8 devices with external power as required					
Searchline Excel				<b>1</b>		==
E3Point, EC F9, IR F9						_

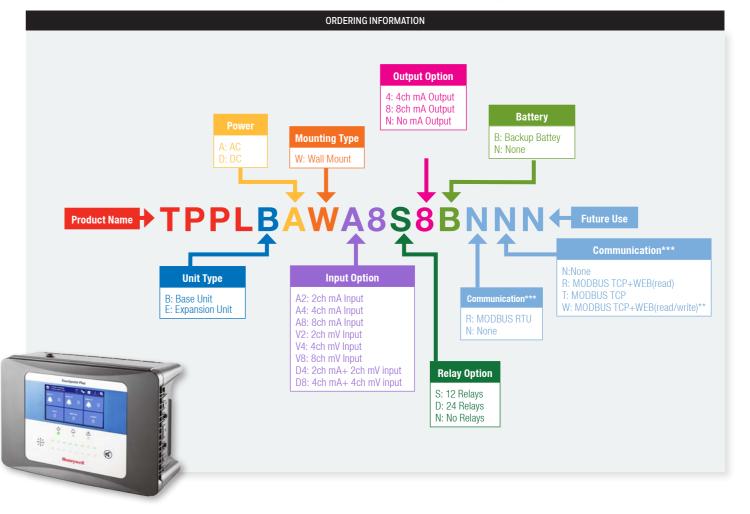
Note: Other field devices available on request. Some devices are not available in all regions.

GENERAL SPECIFICATION					
Capacity	Up to 8 channels with base unit, up to 16 channels with expansion unit				
Type of Inputs	2 or 3 wires, mA, mV, max. 15W per channel, max 40W total (with dedicated A/V drive) / 68W total (without dedicated A/V drive)				
Size (wall-mounted version)	426 mm × 300 mm × 156 mm (16.8" x 11.8" x 6.1")				
Housing Material	Polycarbonate ABS				
Weight	Max 8.5 kg (18.7 lb), max 17 kg (37.4 lb) with expansion unit				
User Interface (UI) - Controller Only					
Display	7" colour LCD touchscreen. Graphic User Interface				
Visual Indicators	3 LEDs for master indicators. LED for each channel. Green: Normal; Yellow: Fault: Inhibit; Red: Alarm				
Audible Alarm	≥ 70dB @ 1m				
Button	Common for reset/mute operation				
Language	English, French, German, Italian, Dutch, Spanish, Portuguese, Russian, Chinese				
Power Supply*					
Power AC	110/220VAC, 50-60Hz Manual switching				
Power DC	18 to 32 VDC (+/-10%) Typical 24VDC				
Power Consumption	Max 105W (including detector and external devices), max 210W with expansion unit				
Environmental					
Operating	-10°C to +55°C (14°F to +131°F) continuous, up to 95% RH (non- condensing), IP65 and NEMA 4X				
Storage	Instrument -25°C to +60°C. (-13°F to +140°F), up to 95% RH (non-condensing)				
Available I/O Modules					
4-20mA Input	2 or 3 wire, 2/4/8 channel modules, 10/12/16 with expansion unit				

GENERAL SPECIFICATION						
Available I/O Modules continued						
mV Input	Catalytic type flammable gas detectors (Honeywell models). 2/4/8 channel modules, 10/12/16 with expansion unit					
Dual Input	2 channel mA + 2 channel mV module or 4 channel mA + 4 channel mV module					
Relay Output	12 or 24 relay outputs, NO/C/NC changeover, 1.7A@30VDC/250VAC, user configurable - energised/de-energised, latching/non latching, time delay					
4-20mA Output	4 or 8 isolated repeated mA outputs, 0-22mA, 0-100%FSD = 4-20mA					
Common Inputs	Remote reset, remote inhibit					
Common Outputs	Four powered A/V outputs for alarms and fault, three common alarm outputs					
Approvals						
Electromagnetic Compatibility and Electrical Safety	EMC/RFI (EN 50270:2015) LVD (EN 61010-1:2010) CSA-C22.2 No. 61010-1-04 UL 61010-1 (3rd Edition) and 508					
Performance**	Designed to meet - EN 50271:2010; EN 60079-29-1:2007; EN 45544-1 /-2 /-3:2015; EN 50104:2010 C22.2 No. 152-M1984, ISA 12.13.01					
Safety Integrity**	Designed to meet - IEC/EN 61508:2010 and EN 50402:2005+A1:2008 SIL2 certification					
Hazardous Location	Class I, Division 2, Group A, B, C and D or non-hazardous only					
Others						
Backup Battery	22.2V Lithium Ion Battery, 2600mAh capacity (>30 minutes for typical system)					
Data logging	Configuration, logged events and data					
Communication	MODBUS TCP, WEB monitoring and MODBUS RTU					

<sup>\*</sup> Basic and expansion units each require a power supply

<sup>\*\*\*</sup> Not available in Expansion Unit



<sup>\*\*</sup> Contact Honeywell Analytics for availability



# **Honeywell Gas Detection**

Honeywell is able to provide gas detection solutions to meet the requirements of all applications and industries. Contact us in the following ways:

### **HEADQUARTERS**

#### Europe, Middle East, Africa

Life Safety Distribution GmbH Javastrasse 2 8604 Hegnau Switzerland Tel: +41 (0)44 943 4300 Fax: +41 (0)44 943 4398 gasdetection@honeywell.com

#### **Customer Service:**

Tel: 00800 333 222 44 (Freephone number) Tel: +41 44 943 4380 (Alternative number)

Fax: 00800 333 222 55

 $\textbf{Middle East Tel:} +971 \ 4 \ 450 \ 5800$ 

(Fixed Gas Detection)

**Middle East Tel:** +971 4 450 5852

(Portable Gas Detection)

#### **Americas**

Honeywell Analytics Distribution Inc. 405 Barclay Blvd. Lincolnshire, IL 60069

Tel: +1 847 955 8200 Toll free: +1 800 538 0363 Fax: +1 847 955 8210 detectgas@honeywell.com

#### **Asia Pacific**

Honeywell Industrial Safety 7F SangAm IT Tower, 434 Worldcup Buk-ro, Mapo-gu, Seoul 03922 Korea

Tel: +82 (0) 2 6909 0300 Fax: +82 (0) 2 2025 0328 India Tel: +91 124 4752700 analytics.ap@honeywell.com

### **TECHNICAL SUPPORT**

**EMEA:** HAexpert@honeywell.com **US:** ha.us.service@honeywell.com **AP:** ha.ap.service@honeywell.com

www.honeywellanalytics.com www.raesystems.com

13496\_H\_Touchpoint Plus\_DS01157\_V2\_EMEA 03/16 © 2016 Honeywell Analytics

Please Note:

While every effort has been made to ensure accuracy in this publication, no responsibility can be accepted for errors or omissions. Data may change, as well as legislation, and you are strongly advised to obtain copies of the most recently issued regulations, standards, and guidelines. This publication is not intended to form the basis of a contract.

